Month 1

The following schedules illustrate two viewings of Your Baby Can Learn! per day.

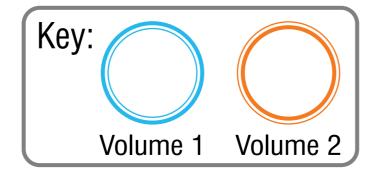
Remember, your American English Special Edition Volume 1 DVD contains three versions of the video: Classic, Newer, and Sentences (previously called Update). Volume 2–5 DVDs include Classic and Newer versions.

Volume

Some parents may want to print this schedule for reference and cross off days as they occur.


	Day 1	Day 2	Day 3	Day 4	Day 5	Day 6	Day 7
\	Classic						
Week 1	Classic						
Week 2	Newer	Classic	Newer	Classic	Newer	Classic	Newer
	Classic	Newer	Classic	Newer	Classic	Newer	Classic
Week 3	Classic	Newer	Classic	Sent.	Classic	Sent.	Classic
	Sent.	Sent.	Sent.	Newer	Sent.	Newer	Sent.
VA/o ola /	Newer	Classic	Sent.	Sent.	Newer	Classic	Sent.
Week 4	Sent.	Sent.	Newer	Classic	Sent.	Sent.	Newer

Month 2



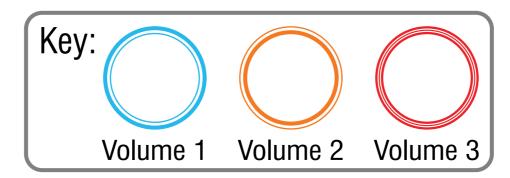
	Day 1	Day 2	Day 3	Day 4	Day 5	Day 6	Day 7
\\\\ a \\ \. \	Classic	Classic	Classic	Classic	Classic	Sent.	Classic
Week 1	Classic	Sent.	Classic	Classic	Classic	Classic	Newer
Week 2	Classic	Classic	Classic	Classic	Classic	Newer	Classic
	Sent.	Classic	Classic	Sent.	Classic	Classic	Classic
Week 3	Sent.	Classic	Classic	Classic	Classic	Classic	Newer
	Classic	Classic	Classic	Sent.	Classic	Classic	Classic
Mook 1	Classic	Classic	Classic	Classic	Sent.	Classic	Classic
Week 4	Sent.	Classic	Classic	Classic	Classic	Newer	Classic

Month 3



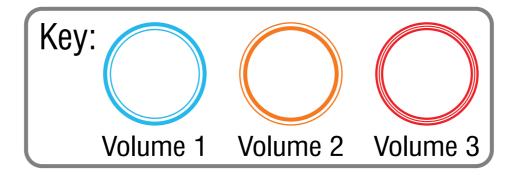
	Day 1	Day 2	Day 3	Day 4	Day 5	Day 6	Day 7
\\\\\ a \\\\ \\	Newer	Newer	Newer	Sent.	Newer	Newer	Sent.
Week 1	Classic	Sent.	Classic	Classic	Newer	Classic	Classic
Week 2	Classic	Classic	Classic	Sent.	Classic	Classic	Classic
	Newer	Sent.	Newer	Newer	Newer	Newer	Newer
Week 3	Sent.	Newer	Newer	Sent.	Newer	Newer	Newer
	Classic	Classic	Classic	Classic	Sent.	Classic	Classic
Wools 1	Sent.	Classic	Classic	Classic	Classic	Classic	Classic
Week 4	Newer	Newer	Sent.	Newer	Newer	Newer	Sent.

Month 4




	Day 1	Day 2	Day 3	Day 4	Day 5	Day 6	Day 7
	Classic	Sent.	Newer	Classic	Classic	Classic	Classic
Week 1	Classic	Classic	Classic	Classic	Classic	Newer	Classic
Week 2	Classic	Classic	Sent.	Classic	Classic	Newer	Classic
	Classic						
Week 3	Sent.	Classic	Classic	Classic	Classic	Classic	Classic
	Classic	Classic	Classic	Classic	Newer	Newer	Classic
Moole 1	Classic	Classic	Newer	Classic	Classic	Classic	Newer
Week 4			Sent.				

Month 5



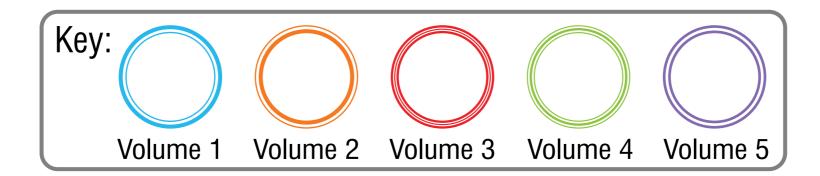
	Day 1	Day 2	Day 3	Day 4	Day 5	Day 6	Day 7
\\\\ a \ \. \	Classic	Sent.	Classic	Newer	Classic	Classic	Newer
Week 1	Newer	Newer	Newer	Classic	Newer	Newer	Classic
Week 2	Newer	Classic	Sent.	Newer	Classic	Newer	Newer
	Sent.	Newer	Classic	Classic	Newer	Classic	Classic
Week 3	Newer	Classic	Classic	Newer	Classic	Classic	Newer
	Classic	Newer	Sent.	Classic	Newer	Newer	Classic
Moole 1	Newer	Classic	Newer	Newer	Classic	Newer	Newer
Week 4	Sent.	Newer	Classic	Classic	Newer	Classic	Classic

Month 6



	Day 1	Day 2	Day 3	Day 4	Day 5	Day 6	Day 7
\\\\ a \ \. \	Classic	Classic	Newer	Classic	Classic	Classic	Classic
Week 1	Sent.	Classic	Classic	Classic	Classic	Classic	Classic
Week 2	Classic	Classic	Classic	Classic	Newer	Classic	Classic
	Classic						
Week 3	Newer	Classic	Classic	Classic	Newer	Classic	Classic
	Newer	Newer	Newer	Classic	Newer	Classic	Newer
\Mask 4	Classic	Sent.	Newer	Classic	Classic	Classic	Newer
Week 4	Newer	Classic	Newer	Newer	Newer	Newer	Classic

Month 7



	Day 1	Day 2	Day 3	Day 4	Day 5	Day 6	Day 7
\Magle 1	Classic	Classic	Sent.	Classic	Classic	Newer	Classic
Week 1	Newer	Classic	Classic	Newer	Classic	Classic	Newer
Week 2	Classic						
	Classic	Classic	Newer	Newer	Classic	Classic	Classic
Week 3	Newer	Classic	Classic	Sent.	Newer	Newer	Classic
	Classic	Newer	Newer	Classic	Classic	Classic	Newer
\Maala 1	Newer	Classic	Classic	Newer	Newer	Classic	Classic
Week 4	Classic	Newer	Newer	Classic	Classic	Newer	Newer

After Month 7

After 7 months, select the option that best fits your child's ability level:

- A. My child cannot consistently recognize at least 20 written words.
- B. My child can consistently recognize between 20 and 50 written words.
- C. My child can consistently recognize at least 50 written words.
- A: Continue to allow your child to watch one or two Your Baby Can Learn! videos a day in a random order. Play with words using the Sliding Word and Picture Cards, Lift-the-Flap Books, Teaching Cards, and Milestone Cards as well as whiteboards, chalkboards, paper, and other materials. Once your child can consistently recognize at least 20 written words, move to letter B below.
- B: Begin watching Your Child Can Read! Volume 1 about three times a week, but mostly continue using the first five volumes of Your Baby Can Learn! Use the Teaching Cards, Sliding Word and Picture Cards, Milestone Cards, and Lift-the-Flap Books as well as the 11 Your Baby Can Learn! videos. Watch one or two videos a day, viewing both versions of Volume 5 a little more than the others. As soon as your child can consistently recognize at least 50 written words, move to the Your Child Can Read! schedule.
- C: Advance to the Your Child Can Read! schedule <u>here</u>. Occasionally review the Your Baby Can Learn! videos.



Remember to continue using all of your Your Baby Can Learn! books and word cards!

<u>Please click here for more information on how to use the books and word cards.</u>